

Help for Excise manufacturers

Gen-XD-Excise 06.17.01.13		
	Z solution for Exclas	
Press F7 to Change Settings		
Master Invoice Forms Registers		
E-Filing Library Blank Forms Tools		
Exit		SAG

1. By Clicking on Master following options will be Appears--:

Gen-XD-Excise 06.17.01.13	
Press F7 to Change Settings	
Master Client Invoice Range Forms Other Master Registers Commodity E-Filling Sender/Receiver Library MIS Report Blank Forms Tools Exit Invoice	



2. We have to create a Client first \rightarrow

a).Select Client Master Ist :

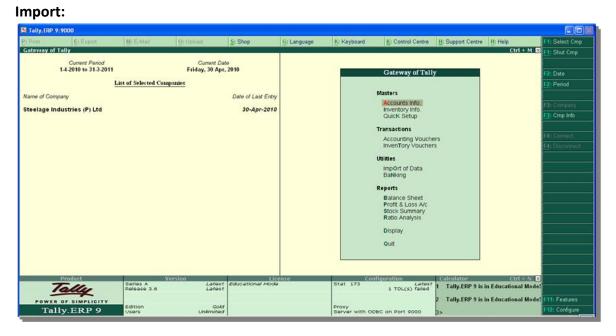
Code	Registrant Name	PAN	Business Constitution
8889	ABC	ADRPC0920H	Registered Company
005	Ankit Juneja jaipur	ABCDE1234H	Proprietorship
BFCA238E-8A03-41B5-8CA7-0A	Arjun Bees Wax Excise - (from 1		Registered Company
006	DATT MEDIPRODUCTS LTD	AAACM9297R	Registered Company
AAFCM4722PXM001	MANGAL ELECTRICAL INDUST	AAFCM4722P	Registered Company
888	Neeta PVT Ltd	ABCDE1234A	Registered Company
02	NEW WELABRA ENGINEERS	ADRPC0920H	Proprietorship
05	OM SAI TRADES	AACF08636Q	Partnership
444	Perfetti Van Melle India Private Li	AAACP2626A	Registered Company
D001	Perfetti Van Melle India Pvt Ltd	AAACP2626A	Registered Company
01	SUBHASH TRADING CO	AGCPR2351P	Proprietorship
520	Tesing For Er1	ABCAF4946F	Registered Company
521	Testing For ER3	ABCAA4946F	Registered Company
555	Yaskawa Robotics India Limited	AAECM1054D	Registered Company



To Add a Client you have two options available->

- a) Import from Tally
- b) Add Client on your own.

a). To import from tally first start the tally and open the client from where you want to



Now go to the add client where you will find the option tally import click the tally import:

Code	Registrant Name	PAN	Business Constitution
8889	ABC	ADRPC0920H	Registered Company
005	Ankit Juneja jaipur	ABCDE1234H	Proprietorship
BFCA238E-8A03-41B5-8CA7-0A23	Arjun Bees Wax Excise - (from 1-Ap		Registered Company
006	DATT MEDIPRODUCTS LTD	AAACM9297R	Registered Company
AAFCM4722PXM001	MANGAL ELECTRICAL INDUSTRIE	AAFCM4722P	Registered Company
888	Neeta PVT Ltd	ABCDE1234A	Registered Company
02	NEW WELABRA EN		Proprietorship
05	OM SAI TRADES Please wait		Partnership
444	Perfetti Van Melle Ind		Registered Company
D001	Perfetti Van Melle India P∨t Ltd	AAACP2626A	Registered Company
01	SUBHASH TRADING CO	AGCPR2351P	Proprietorship
520	Tesing For Er1	ABCAF4946F	Registered Company
521	Testing For ER3	ABCAA4946F	Registered Company
555	Yaskawa Robotics India Limited	AAECM1054D	Registered Company

This facility is useful to import basic information of client , all the parties and commodities from tally.



0	Gen-XD-Excise 06.17.01.13 - [Select C	lient]		- P
ſ	Select Client			
				~
	Code	Registrant Name	PAN	Business Constitution
	001	Banti		Proprietorship
	EFBD73F0-C4D1-4F05-A1D4-93	Steelage Industries (P) Ltd Plot N	ASFES4758D	Registered Company
	1st Stage Dealer	Tally Impo	Add Client Delete Clier	nt Edit Client Exit



b) Add Client→By clicking on Add client you can Insert the details of a client on your Own.

For adding a client three fields are compulsory.

- 1. Client Details
- 2. Address/ (business premises) Details
- 3. Members Information (Authorized Signatory)

1. Client Details:

Gen-XD-Excise 12.06.01.14 [Manufacturer]	- [Client Detail]	
Client Detail		
	Code No	
Address (Business Premises)	Registration Number	
	Name of Registrant	
Member information	Branch	
		Applied For PAN
Bank A/c Detail	PAN	
	Name of Registrant(as PAN)	
Business Transaction	Registration Number(PAN Based)	
Number	Category	~
	Taxpayer Category	~
Ward Information	Constitution of Business	×
	VAT Registration No.	
Back	Excise Control Code	
	Import from Aces Add	Odity Cancel View Updation

Fill Registration Number of a client by clicking on Add option and Click on Validate button(V) .Software will auto Search the Detail of a Client You can use Import Button for Importing such details of a client Which is searched by the software.



n-XD-Excise 06.17.01				
Client Detail	Client Detail -			Fill Registration
		Code No	03	Number of client
Address (Business Premises)		Registration Number		click on Validate
Member information		Name of Registrant Branch	Assessee Belongs ToCENTRAL EXCISE Name of AssesseeMARUTI SUZUKI INDIA Address of AssesseePALAM-GURGAON MARUTI SUZUKI INDIA LIMITED GURGAON	
Bank A/c Detail		PAN	GURGAON HO, GURGAON HARYANA-122001 Location Code510101	
		Name of Registrant(as PAN)	Ok	
usiness Transaction		Registration Number(PAN Based)		
Number		Category	×	
		Taxpayer Category	*	
Ward Information		Constitution of Business	¥	
		VAT Registration No.		
Back		Excise Control Code	AAACM0829QXM001	
-XD-Excise 06.17.01	1.13 - [Client Detail]			
	1.13 - [Client Detail]			
n-XD-Excise 06.17.01 Client Detail	1.13 - [Client Detail]			
Client Detail		Code No		
Client Detail		Code No Registration Number		
Client Detail Address (Business				
Client Detail Address (Business Premises)		Registration Number		
Client Detail Address (Business Premises)		Registration Number Name of Registrant	AAACM08290XM001	
Client Detail Address (Business Premises)		Registration Number Name of Registrant		
Client Detail Address (Business Premises) Aember information		Registration Number Name of Registrant Branch PAN	AAACM0829QXM001	
Client Detail Address (Business Premises) Aember information		Registration Number Name of Registrant Branch PAN Name of Registrant(as PAN)	AAACM0829QXM001	
Client Detail Address (Business Premises) fember information Bank A/c Detail		Registration Number Name of Registrant Branch PAN	AAACM0829QXM001	
Client Detail Address (Business Premises) Aember information Bank A/c Detail		Registration Number Name of Registrant Branch PAN Name of Registrant(as PAN) Registration Number(PAN Based) Category	AAACM0829QXM001	
Client Detail Address (Business Premises) Aember information Bank A/c Detail usiness Transaction Number		Registration Number Name of Registrant Branch PAN Name of Registrant(as PAN) Registration Number(PAN Based) Category Taxpayer Category	AAACM0829OXM001	
Client Detail Address (Business Premises) Aember information Bank A/c Detail		Registration Number Name of Registrant Branch PAN Name of Registrant(as PAN) Registration Number(PAN Based) Category Taxpayer Category Constitution of Business	AAACM0829QXM001	
Client Detail Address (Business Premises) Aember information Bank A/c Detail usiness Transaction Number		Registration Number Name of Registrant Branch PAN Name of Registrant(as PAN) Registration Number(PAN Based) Category Category Category Constitution of Business	AAACM0829QXM001	
Client Detail Address (Business Premises) fember information Bank A/c Detail usiness Transaction Number		Registration Number Name of Registrant Branch PAN Name of Registrant(as PAN) Registration Number(PAN Based) Category Taxpayer Category Constitution of Business	AAACM0829OXM001	Use Import button to



Import from ACES :

Import Details of Registration of client including details of Principal place of business and signatory details directly from ACES by inserting Username and Password of Client.

Client Detail Address (Business Premises)	Client Detail Code No Registration Number Name of Registrant	
Member information Bank A/c Detail Business Transaction Number	Branch Please Enter Username & Password of Aces PAN Username Sagipl Password Cater UK Cancel Taxpayer Category	
Ward Information Back	Constitution of Business VAT Registration No. Excise Control Code	



2.Address Details:

To insert details of Principal Place Of Business go to Address details and ADD option-Details will be auto Import if you use Import from ACES button in client details .

Client Detail	emises		Define boundaries of the premises to be Registrant
Туре	Principle Place of Busine 🔽	Premises/Building Name	
ddress (Business	Factory Godown WareHouse Head Office	Village/Area/Locality	West
Premises) Road/Street/Lane	Branch Principle Place of Business	Post office	East
ember information	Town	State	South
City/District		Telephone No	
Pin Bank A/c Detail		E-Mail Address	Details of Property holding rights of the Regis with respect to the premises sought to be Registered
Fax No.		Registration No.	
siness Transaction	~	ECC No	If owned whether mortgaged/ hypothecate
Number		~	
Vard Information		~	~
Back			



1. Members Information:

Fill the Details of Authorized Signatory in Members Information who is authorized to Sign the Return.

	Name	Designation	~
Address (Business Premises)	Residential Building	Flat/Door/Block No.	Chairman Chief executive Officer Kartha
	Road/Street/Lane	Village/Area/Locality	Managing Director Others
Member information	Block/Taluk/Sub-Division/Town	Post office	Partner Proprietor Trustee
	City/District	State	~
Bank A/c Detail	Pin	E-Mail Address	
	Telephone No (R)	PAN	
usiness Transaction Number	Telephone No (O)	Signing Person	
	Fax No.		
Ward Information	Save	ilete Reset	View Updation
Back	Name Designation	n Premises\Building	PAN

There are Some Additional Features In Client Master to Facilitate the User Like :

- A) Bank A/C Details
- B) Business Transaction Number
- C) Ward Information.

Now you have to select Period:

For Change Current Settings (Selection of Period of Return) → Press F7 to select the period



0 Gen-XD-Excise 06.17.01.13	
An A to Z solution for Excise	
Press F7 to Change Settings	
Master Invoice	Current Settings
Forms Registers E-Filling	Financial Year: 2012-2013 V Return Type Original V Display Type : Monthly V
Library Blank Forms Tools Exit	Period April 💌
LAIL	4

Range Master--:

We have provided all the available range in our software you can select particular Range as per your Jurisdiction.

Range Master				
Enter Range Name	II OF HALDIA-I	OF HALDIA	Phone	03224252361,
Range Code	700202			
Address	IOC REFINERY HALDIA OIL RE		Fax	,
			E-Mail	rng. 700202@gmail.com
District				
Division	HALDIA-I	~	Pin	0
Commissionerate	HALDIA		_	
Range Name		Division Name		Commisionrate Name
I OF ANDA & NICO	OF HALDIA	ANDAMAN & NIC	OBAR	HALDIA
II OF ANDA & NICO	OF HALDIA	ANDAMAN & NIC	OBAR	HALDIA
I OF HALDIA-I OF H	IALDIA	HALDIA-I		HALDIA
II OF HALDIA-I OF H	HALDIA	HALDIA-I		HALDIA
III HALDIA-I		HALDIA-I		HALDIA
IV OF HALDIA-I OF	HAI DIA	HALDIA-I		HALDIA

Commodity Master \rightarrow

You can add commodities by clicking on add commodities option to Insert Detail of Commodities and to Determine Rate of Duty.



Gen-XD-Ex	cise 06.17.01.13							- 6
ommodity Mas	ster							
Sr.No	Type of Goods*	Tariff(CETSH) [:]	Description of Goods*		Schedule*	Unit of Measurement [,]	Rate Of Duty(Adv)*	Rate Duty(
	Input Goods Capital Goods Principle Input Waste Di Scrap Finished Goods Intermediate Goods Traded Goods Warehoused Goods ▼							
(]								>
eady Imp	ort from Last Period	Commodity		Red indicate I	nvalid Data. 🛐	Print	Save	Close
					_			
						Blank Exce	el Templa	te to
						Insert Det		
						Commodi	ties in Bul	k

Direct Search for Commodities \rightarrow

Click on Commodity Master \rightarrow Search for Commodity Master \rightarrow fill the Description of commodities in which you deal.



X	Ge	en-XD-Excise (06.17.01.13									Jax
Γ												
	- Com	modity Master										
	S	r.No	Type of Goods*		Tariff(CETSH) [;]	Description of Good	; *		Schedule*	Unit of Measurement [,]	Rate Of Duty(Adv)*	Rate Duty(
				*					*	~	0	
	<											>
	Rea	du Elmport-free	n Last Period Sear	oh for f	Commodity		28 -	Ded indiaste la	nvalid Data. 🚺	Print	Save Cl	ose
	ned		n Last Period	en for L	commoally			ried indicate li	nvalid Data.			Dze
1												

Insert Description Of Commodities and Click on Search Option:



								JJX
SEARCH INPU		leading	SEARCH CETS		Heading	Des	cription Cloth	
The Description No Record Foun	nust not be more than 2 d	55 characters	Search					
Select	сетян	Description		Type of Goods*	Schedule*	Unit of Measurement'	Rate Of Duty(Adv)* O	Rate C Duty(!
				~	~	~	U	
<								>
							iport Clo	
							Indicate Mandator	ry Field.

Software will Search Commodities including CETSH No. select the particular Commodity from the list appears as per your Requirement and click on Import Button.



		SEARCH CETS	Н			
ARCH INPU	JTS					
apter		Heading	Sub	Heading	Des	cription Cloth
				-		
•	must not be more tha 223 Record Found	an 255 characters]			
Select	сетян	Description	Type of Goods*	Schedule*	Unit of Measurement [,]	Rate Of Ra Duty(Adv)* Du
	39262049	OTHER ARTICLES OF PLASTICS AND ARTICLES OF OTHER MAT	×	~	~	0
	39262091	OTHER ARTICLES OF PLASTICS AND ARTICLES OF OTHER MAT	~	~	*	0
	39262099	OTHER ARTICLES OF PLASTICS AND ARTICLES OF OTHER MAT	~	~	~	0
	48184090	TOILET PAPER AND SIMILAR PAPER, CELLULOSE WADDING OR	~	~	~	0
	48185000	TOILET PAPER AND SIMILAR PAPER, CELLULOSE WADDING OR	~	*	*	0
	48189000	TOILET PAPER AND SIMILAR PAPER, CELLULOSE WADDING OR	~	~	~	0
V	43031020	ARTICLES OF APPAREL, CLOTHING ACCESSORIES AND OTHER	Finished Goo 💌	Schedule1 🛛 😽	Cubic centim 💌	12
	43031090	ARTICLES OF APPAREL, CLOTHING ACCESSORIES AND OTHER	~	*	*	0
	43039010	ARTICLES OF APPAREL, CLOTHING ACCESSORIES AND OTHER	~	*	*	0
	48181000	TOILET PAPER AND SHALLAR PAPER, CELLULOSE WADDING OR	~	*	*	0
	52082260	WOVEN FABRICS OF COTTON, CONTAINING 85% OR MORE BY	~	~	~	0
	48239018	OTHER PAPER, PAPERBOARD, CELLULOSE WADDING AND WE	~	~	~	0
	48239019	OTHER PAPER, PAPERBOARD, CELLULOSE WADDING AND WE	~	~	~	0
1						
RTICLES OF A NIMALS COVE)	PPAREL, CLOTHIN RED UNDER CONV	G ACCESSORIES AND OTHER ARTICLES OF FURSKIN - ARTICLES OF AP RENTION ON INTERNATIONAL TRADE OF ENDANGERED SPECIES (CITE)	PAREL AND CLOTH 6), OTHER THAN TH	NG ACCESSORIES: OSE OF TARIFF ITEI	M 4303 10	port Close aracters
						Indicate Mandatory Fie

Sender and Receiver Master→

This master is useful to Insert the Details of Parties with whom your Transactions are going on .It will be much easier to Import the details of Parties in Invoices Issued and in any form wherever you need to insert the details of client.



Gen-XD-Excise 06.1	7.01.13 - [Send	er/Receiver]						
ender/Recipient								
Commissioner		CST No:	VAT Reg No.	Service Tax No	Address		Туре	Delete
							Sender Recipient Consignee/Clien Supplier Manufacturer/Im Dealer Buyer Manufacturer	
					_ 6]:
Ready						Red indicate Invalid Da	ta. Save	Close
						Blank Excel Im is also availab list of Clients		



Invoice Master for Manufacturer Invoice→

Activate (2014)
SAG



Sr.No	Purchase No	Purchase Date	Party	Amount	Delete
	1	10/07/2013	SAI ENTERPRISES	12187.23	Delete
2	2	17/07/2013	MURUGAPPA MORGAN THE	206790.5	Delete
	3	28/08/2013	MURUGAPPA MORGAN THE	197765.5	Delete
	4	28/08/2013	MURUGAPPA MORGAN THE	144652	Delete
	5	12/09/2013	MURUGAPPA MORGAN THE	19529.3	Delete
	6	27/09/2013	MURUGAPPA MORGAN THE	4664	Delete
	7	06/01/2014	MURUGAPPA MORGAN THE	5618	Delete
łeady			bbA J	Edit	Print Back



		Supplier Invoice	e Details			<u>Manufactu</u>	er/Importer Invo	nce Details	
Purchase No	8	Supplier Name		Select	*	Manufactur	er/Importer Name	Select	*
Purchase Date	15/01/2014	Supplier Invoice I	No.			Invoice No.			
	Select	Supplier Invoice [Date.	15/01/201	4	Invoice Dat	e.	15/01/2014	
Party Name		Supplier RG23D I	Entry No			PLA/RG23) Entry No		
Type of Purchase	Select	Assessable value	•			Assessable	value	50000	
RG23D Entry No	11	Branch Transfer	Against Forr	m F Cu	t Order No	c	ust. Date 15/0	1/2014 💌	
Sr.No De	scription of Goods	Tarrif No.	Ident Marks	ification s/Remai	Quantity	Quantit y Code	Unit Rate	Amount	Detai
	RA BOARD	✓ 69039030			5000	Number	✓ 10	50000	D
		*					~		
<									
							*		
						Incor	t No. of C	upptity	
	♥							uantity you	
		of goods				have	purchase	d .Software	will
Inse	rt Description					not a	llow you	to issue	
	ert Description chased	-							
	-								

Manufacturer's Sales Invoice :

Click on Add option for Inserting a Invoice-:

	r Invoice								- F
Invoice Details —	1			12					1-
Invoice No.		Trans. Nam		h No. 12)rder No. 56		rms of Payment	
Consignee	SOLAR DIAMOND TO	✓ Order Date	25/07/2013	Despatch	Document No 2	3 Is	sue Date	Issue Time	12:27 PM
Buyer other than Consignee	SOLAR DIAMOND TO	Terms of D	elivery : the time of r	Documen	t Through	Rem	oval Date	Removal T	ime 12:27 PM 【
Against Form	NONE		*						
SrNo.	Description of Goods	Tarrif No	Quantity Code	Quantity	Unit Rate	Total	Excise Duty(Adv)%	Excise Duty(Spe)%	Excise Duty
		01011010		5000	50	250000	12	0	30000
	~		~	1			1	1	1
<									
	ance=								>
Available bal	ance=								
	ance-		Da	te 25/07/2013	Place idip	ur	Save	Print	Close



Printing of Invoice--.

In our software there is a facility to print the Invoice in multiple copies.

Viev	v Report														
File	Edit	View	Insert	Format	Table	Exit									
	📔 🔒	<i>*</i>	አ 🗈 🖻	L 🕜 🛛	a 🕣 🛛										
	_			-			-	▼ B Z I	υT			-	1		
	_		d		0								I ⁸	.9	,10
	1		Press		F			Prester	. 1				1		
				TIN NO	0			ТΔ	X IN	VOICE	05	IGINAL F	FOR BUYER		
=					0.					NGINEERING			011 00 1211		
				F undation				D			Distates				
1					ice No.	IPN1547HEM0	Dated	Range.		Destination	Division.	Mode Te	rms of payment		
				12			16/08/2			12					
स				Buye	er's Orde	r No	Order D	ate		Truck No. 121		Terms of	f Delivery		
÷				Desp	atch Do	cument No.	Name of 255	Transport		Document Thro	ugh				
-				Buye	er(if oth e	r than consig				Consignee					
						ond Tools (Solar Diamon					
				PLO		ription of Go		BRARANATH Tariff No.		PLOT MIDC, A Quantity	Rate	Unit	Total		
				cloth	materia		003	01011010		5000		0 4	250000.00		
÷															
1															
Ŀ															
4															
1															
ہ .															
:															
-															
						Round Off DRM CT1 &	ЕОРМ Н						0		
5					anor ru		Total			5000		-	250000		
						rgeable(in wo									
:								ero Rupee Or + ED Cess +		(229)					
١٠l					- Dupo			· · LD 0635 T		,					

Availability of forms for Return Filling \rightarrow



🖉 Gen-XD-Excise 06.17.01.13	
An A to Z solution for Excluse	
Press F7 to Change Surender of RC Declaration Form	
Apply for New Code Master Form B-2 Invoice Return ER-1 Forms Return ER-2 Forms Return ER-3	
Library Return ER-4 Library Return ER-5 Blank Forms Return ER-6 Tools Return ER-7 Exit Return ER-8	
Client Name [Neeta PYT Ltd. (888)]. Einancial Year : 2013-2014. Period : Quater-1. Return Type : Original	AG



Y Closing Assessable Type Balance* Yalue* Clear
>
Import
Description of goods sent*
Previous Print Close
Import Facility to Impor
data from Registers to E and ER-3 .This message
appear select as per you



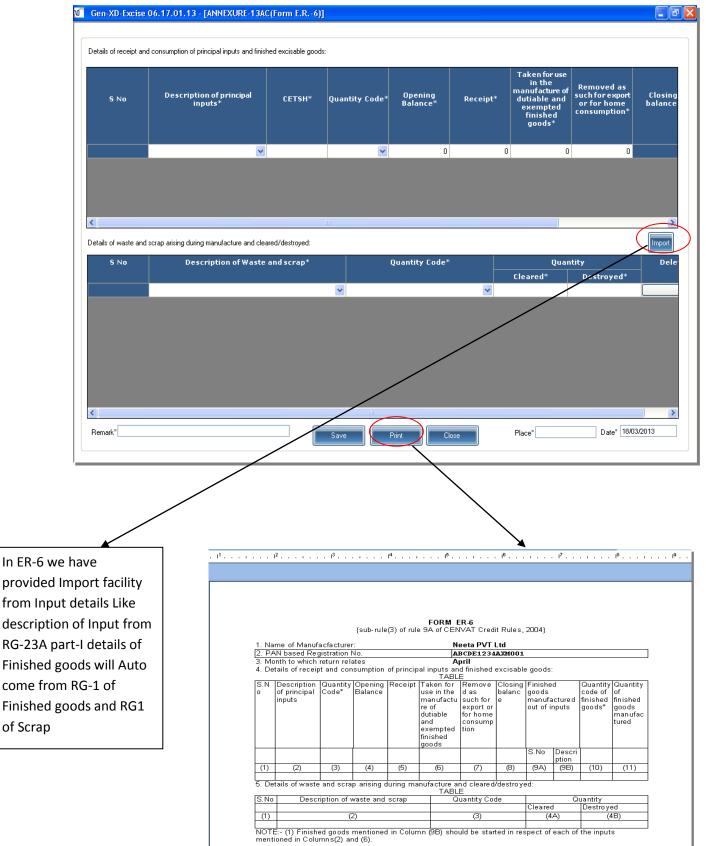
Printing facility of all forms are also available.

View	v Report										
File			Exit								
		X 🗈 🛍 🖉 🖼 式		- D	7 <u>V</u> E T			- 1			
1		. l ¹ l ²	13 .							19	. 10
1											1 1 1 1 1 1 1
:					ANNEXURE-	12					
-		Monthly retu	rn for production	and removal o	of goods and o Form F.R.1	ther releva	nt particula	rs and CE	NVAT Credit		
:											
:			(See Rule 12 of the		· ·	.,			14) 12 Duplicate 🗖		
-			cisable goods and er Unit opted for (or the Month	n April				
:											
		1. Registration 2. Name of th	n number ABC e Assessee Neet	DE1234 AXM00 ta PVT Ltd	1						
:			ne manufacture, c								
:		CETSH NO.	Description Uni	it of Oper	ning Quant			losing	Assessable		
:		(1)	ofgoods qua (2)	antity Balar (3) I		actured cle	ared B (5)	alance (5A)	Value(Rs.) (6)		
:		Duty	Notification availed	Serial number in Notification	Rate of duty (adv)	Rate of ((specif		payable	Provisional assessment		
:									number (if any)		
:		(7)	(8)	(9)	(10)	(11)		(12)	(13)		
		 Clearance sub-rule(1) of 	details of inter unit rule 12BB*	t transfer of inter	mediate goods	without pay	ment of duty	under			
:		Registration number of the	Name and address of th	CETSH N	O. Descr goods	iption of sent	Unit of Qua	antity Qu	uantity cleared		
		recipient unit	recipient		90003	0011					
-		(1)	premises (2)	(3)		(4)	(5)		(6)		
		5. Receint det	ails of intermediat	e goods receive	d from other pr	emises unde	er sub-rule(1)of rule			
:		12BB*		Ŭ.	•			·			
		premises	Name and	CETSH N	U. Descr	iption of	Unit of Qua	antity juu	uantity received		

Details of Receipt of consumption Of principal inputs and finished excisable goods.-->

ER-6







Registers → All statutory Registers are available for details of finished goods, CENVAT Credit Including Service tax register and PLA.

V Gen-XD-Excise 06.17.01.13	
An A to Z solution for Excise	
Press F7 to Change Settings	
Master Invoice Forms Registers	
E-Filing Library Blank Forms Form RG 23A Part-1	
Exit Form RG 23D PLAIPersonal Ledger Service Tax Register	SAG
Client Name INeeta PVI I td. (888)]. Financial Year : 2013-2014. Period : April. Return. Type : Original	INFOTECH

RG-23 A Part-1 (Details of Input used for manufacturing of Finished goods)

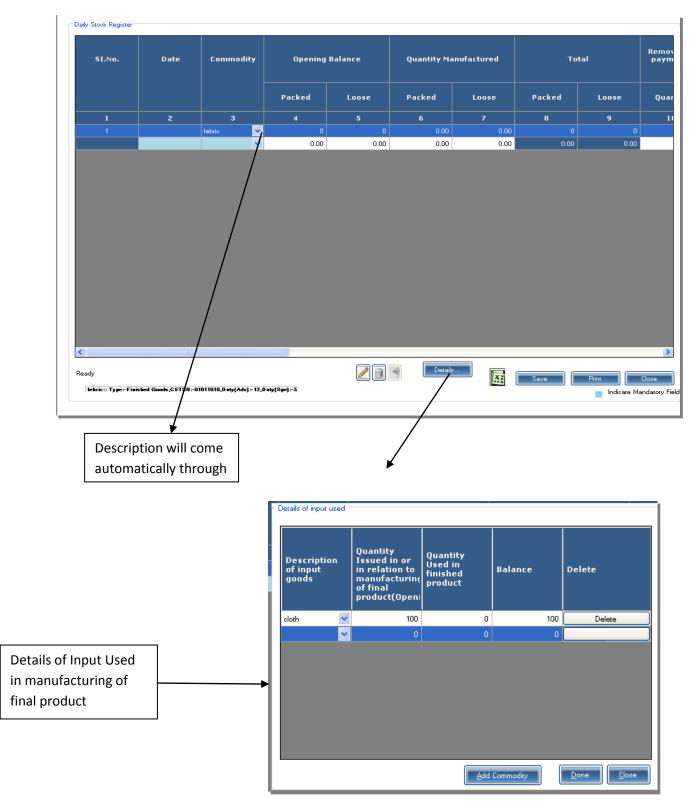


SI.No.	Date	Description of input received	Quantit y received	G.P.I./AR1/O documents Bi	ulars of thers approved II of Entry No. & ate	Name & address of the manufacturer Importer stock yard from whom the In	Range and division Customs House from Where Juridiction	Issued for us	e in or in final p
				Bill of En. No	Bill of En. Date			Chit No.	Chit
1	2	3	4	5A	5B	6	7	8A	
		~	0.00			~			
ady.									

Stock Accounts of 'Inputs' for use in or in relation to the manufacturer of Final Produ



RG-1→ Register for finished goods(Details will come automatically from RG-23A part I of Input Utilized for manufacturing of Finished goods)





RG-23A Part II→Details of CENVAT Credit on INPUT Goods which can be Utilized for payment of duty

		Opening Bala	nce in Cred <mark>it</mark>				Fresh Credit /	Allowed(4 to 6)	
asic Excise Duty	Additional duty of customs Equivalent to Basic excise	Other duty (Specify)	Other duty (Specify)	Education Cess	Sec & Higher Education Cess	A.R.1/Invoice other approved document Bill of Entry No. a	EC Code of Suppliers	Range/Division /custom House from where received	Folio and e No. in Pa
3	3(1)	3(a1)	3(a2)	3(b)	3(c)	4(a)	4(b)	5	6
0.00	0.00	~	0.00	0.00	0.00		~		

RG-23C Part II→Details of CENVAT Credit on Finished Goods which can be Utilized for payment of duty

2	Duty in Credit 3	Education Cess 3(a) 0.00	Sec & Higher Education Cess 3(b) 0.00	Invoice Bill of Entry No.& Date 4	EC Code of Suppliers 4(a)	Range/Division /custom House from where received 5	Folio and entry No. in Part 1 6	Basic Du 7(
2				4		5	6	7(
	0.00	0.00	0.00		~			



RG-23C Part II→Details of CENVAT Credit on Finished Goods which can be Utilized for payment of duty

SI.No.	Date	0	pening Balance	of	Docum	entParticulars	of fresh credita	llowed	
		Duty in Credit	Education Cess	Sec & Higher Education Cess	Invoice Bill of Entry No.& Date	EC Code of Suppliers	Range/Division /custom House from where received	Folio and en try No. in Part 1	Basic Di
1	2	3	3(a)	3(b)	4	4(a)	5	6	7(
		0.00	0.00	0.00		~			

RG \rightarrow 23C Part I \rightarrow Stock Account of Capital Goods to be used for or in relation to the Manufacture of Final Products:

SI.No.	Date of receipt in the factory premises	Description of capital goods received	Idetification Marks & Nos.and Brand Name	Quantity received	Particulars of ((no.&	GPI/Bill of en try date)	Name & address of the manufacturer/ exporter from whom the Capital Goods	jurisdiction the capital goods	Verific Soner
					Entry No.	Date			
1	2	3	4	5	6(a)	6(b)	7	8	
		~		0.00			~		



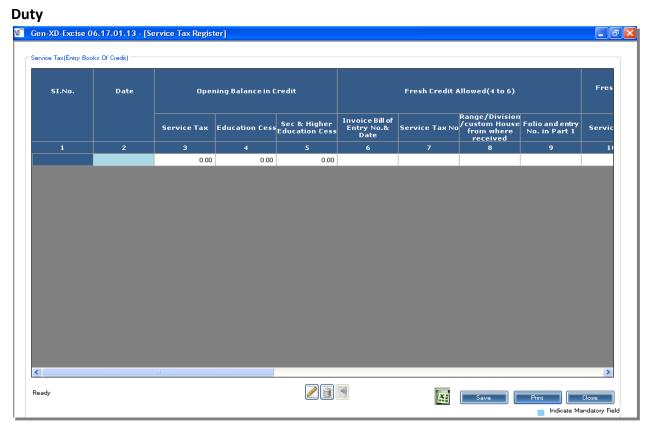
PLA→Personal Ledger Account

Description of Account Current (Cash Deposited) In Government's account through GAR-7 Challan for payment of duty, arrear, Interest and penalties and for other dues.

Gen-XD-Excise 0	6.17.01.13 - [P	PLA (Personal Ledg	er Account)]						- 6
Personal Ledger Acco	unt								
		Reason for							
SI.No.	Date	challan		Opening Balance	e	Particulars	s of Credit/Deb	itDocument	
			Basic Excise Duty	Education Cess	Sec & Higher Education Cess	Description documents with name of treasury whe	No.	Date	Basic E Du
1	2	3	4	5 0.00	6 0.00	7	8	9	1(
<.		Perment of Detv Arears Interest Miscellaneous							2
Ready							Save	Ptint Indicate	Close Mandatory Field
	6.17.01.13 - [A	\nnexure-12(ER1)((Monthly return	n for Production	and removal of g	goods and other r	elevant particı	ilars and CENVA	т 🕳 🗗
ANNEXURE12							\backslash		
Abstract of	ACCOUNT-CURF	RENT (Cash paymen	t)						
Opening	Balance					In Ef	R-1 Abstra	act of Acco	ount
		ayments made in the mo		00		Curr	ent →De	tails will C	ome
Add [*] :Adju of rule 12	ustment of the exces BB (incase of LT)	ss duty paid during previ	ous period under su	brule (2)			from PLA		
Total amo	ount available								
Less: Util month (vi	ization towards Payn de. Details furnished	ment of duties on excisa Junder col.no.3 in Sl.No	ble goods during the b.(6) of the Return)						
Less Utili: Details fu	zation towards Other rnished under SI.No.	r Payments made during .(9) of the Return)	the month (vide.						
Closing b	alance								



Service Tax Register→CENVAT Credit On Service Tax can also be utilized for payment of Excise



CENVAT Credit Taken and Utilized → Details will auto come In ER-1 and ER-3 From Registers Like RG-23A PART II, RG-23 C Part II and Service Tax Registers.



Sr.No	Details of credit	CENVAT (Rs)	AED(TTA)(Rs)	NCCD(Rs)	ADE levied under clause 85 of	Add. duty of customs levied under	Education Cess on excisable	Secondary and Higher Education	Serv Tax(
	(1)	(2)	(3)	(4)	(5)	(6)	(7)	(8)	
1	Opening balance	5000							
	Credit taken on inputs on invoices issued by manufacturer	10000					1000	500	
	Credit taken on inputs on invoices issued by Ist or IInd stage dealers	5000					200	100	E
4	Credit taken on imported inputs								
5	Credit taken on capital goods on invoices issued by manufacturers or by list or lind stage dealers	50000					20000	10000	
6	Credit taken on imported capital goods								
	Credit taken on input services								
8	Credit taken from inter-unit transfer of credit by a large taxpayer ^x								
	Credit taken under subrule(2) of rule 12BB of Central Excise Rules, 2002*								
	Credit taken from inter-unit transfer of credit under rule 10A of CENVAT Credit Rules_2004								
11	Total credit available	70000					21200	10600	~
<	Credit utilized for			1	1	i		1	>



To upload Returns \rightarrow go to E-filling Menu \rightarrow Select Return form \rightarrow Select Login \rightarrow Enter User name and Password. then upload the Return.

Gen-XD-Excise 06.	.17.01.13 - [6	-Filing]			
		10 0 5 5 9 4 1 1 1 1	0.554.4 1040	0 5 5 5 (4 1045)	0.556.4
Dealer Return	2) UE.R 2 (A	nnexure 13) O E.R 3 (Annexure 13A)	🔘 E.R 4 (Annexure 13AA)	○ E.R 5 (Annexure 13AB)	○ E.R 6 (Annexure 13AC)
U Dealer Heidin		Select Path		Browse	
		Quick Generate			
Before efiling pleas	se check follow	ing points. :-			
1) Check your s	system date, it n	nust be correct.			
2) Make sure a	ill data is filled o	:orrectly			
		Login to Aces	Generate Exit		
ogin to Aces					
		User Name			
		Password			
			Ok Cancel	1	
				2	
		<u>New User</u>			
e-Payment		Gateway of E-pa	avment		
		Galeway Of E-p	ayillelit		



Library Section : A facility to search commodity according to chapter heading and terrif Number it will be easier to know rate of duty on Commodities.

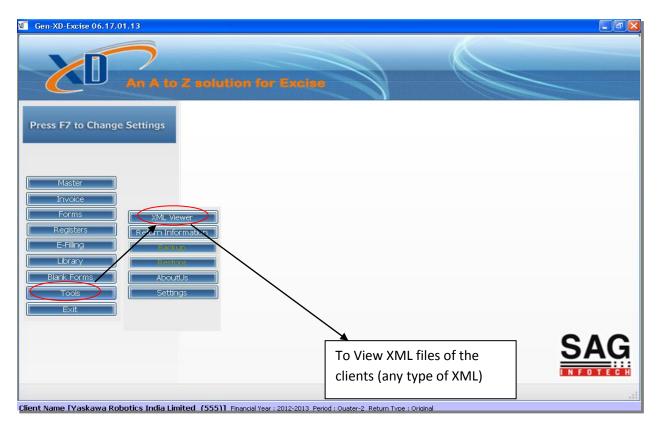
	1	
SrNo	Chapter	Description
1	The Central Excis	Rules for the interpretation of the First Schedule to the Central Excise Tariff Act, 1985. (General Explanatory Notes to the First Schedule to the Central Excise Ta
2	(5 of 1986)	Additional Duties of Excise (Goods of Special Importance) Act, 1957 (58 of 1957)
3		Additional duties of Excise (Textiles and Textile Articles) Act, 1978 (40 of 1978).
4	(including Genera	Provisional Collection of Taxes Act, 1931 (16 of 1931).
5		Provisions of Finance (No.2) Act 2004 relating to levy of Education Cess on excisable goods
5	Chapter	Commodities
7	Chapter 1-4	Live Animals; Animal Products
8	Chapter 5-6	Live Animals; Animals & Vegetable Products
9	Chapter 7	Edible vegetables and certain roots and tubers
10	Chapter 8	Edible fruit and nuts; peel of citrus fruit or melons
11	Chapter 9	Coffee, tea, mate and spices
12	Chapter 10	Cereals
13	Chapter 11	Products of the milling industry; malt; starches; inulin; wheat gluten
14	Chapter 12	Oil seeds and oleaginous fruits, miscellaneous grains, seeds and fruit; industrial or medicinal plants; straw and fodder
15	Chapter 13	Lac; gums, resins and other vegetable saps and extracts
16	Chapter 14	Vegetable plaiting materials; vegetable products not elsewhere specified or included
17	Chapter 15	Animal or vegetable fats and oils and their cleavage products; prepared edible fats; animal or vegetable waxes
18	Chapter 16	Preparations of meat, of fish or of crustaceans, molluscs or other aquatic invertebrates
19	Chapter 17	Sugars and sugar confectionary
20	Chapter 18	Cocoa and cocoa preparations
21	Chapter 19	Preparations of cereals, flour, starch or milk; pastrycooks products
22	Chapter 20	Preparations of vegetables, fruit, nuts or other parts of plants
23	Chapter 21	Miscellaneous edible preparations
24	Chapter 22	Beverages, spirits and vinegar
25	Chanter 23	Besidues and waste from the fond industries: nrenared animal fodder

Following Report will be generated.

Fi	le Edit View Inser	t Format Table E	Exit						-
1) 😂 🖬 💉 🅉 🖬	🛍 💿 📓 🔄							
		-		▼ B Z U E E E		Image: Image	T		
1		l ²	1 ³	· · · · · · I ⁴ · · · · · · · · I ⁵ · · · · ·				. 19	ID
1.1							: IX		^
1				Chapter 14					
Ξ.		Vegetabl	le plaiting m	aterials; vegetable products not elsewhere	specified or	included			
1				NOTES					
-		1. This C	Chapter does	not cover the following products which are	to be classif	ied in Section			
11									
ल				of vegetable materials of a kind used prim					
÷		nowever prep	pared, or oth	er vegetable materials which have undergo: suitable for use only as textile materia		so as to render them			
1		2.11	4	plies, <i>inter alia</i> , to bamboos (whether or n		te e miterei e e			-
				ounded at the ends, bleached, rendered r			£),		
1				s and the like, to rattan cores and to drawn	or split ratta	ns. The heading does r	iot		
∽.		apr	ply to chipwo	ood (heading 4404).					
1				ng 1404 does not apply to wood wool (head	ing 440 <i>5</i>) an	d prepared knots or			
-		tuf	ts for broom	or brush making (heading 9603).					
		T	ariff litera De	scription of goods	Unit	Rate of duty	_		
4			a)	(2)	(3)	(4)			
			1401	VERETABLE MATERIALS OF A KIND WED					
-				PRIMARILY FOR PLATTING (FOR EXAMPLE,					
1				BAMBOCE, RATTANS, REEDS, RUSHES, OSTER,					
-				RARTA, CLEAMED, BLEACHED OR DIED CEREAL					
۰.				STRAW, AND LINE BARK)					
1			401 10 00	- Bamboos	kg.	Nil	_		
1.			401 20 00	- Rattans	kg.	Nil			
1			1401 90	- Other:			-		
0			401 90 10 401 90 90		kg.	Nil	-		
			1403	VENERABLE MATERIAL OF A KIND USED	ĸg.	1111	- 1		
14			****	PRIMARLY IN BROOMS OR IN BRUSHES			-		
1				PREMIER PROOFS OF PROSES	1				v



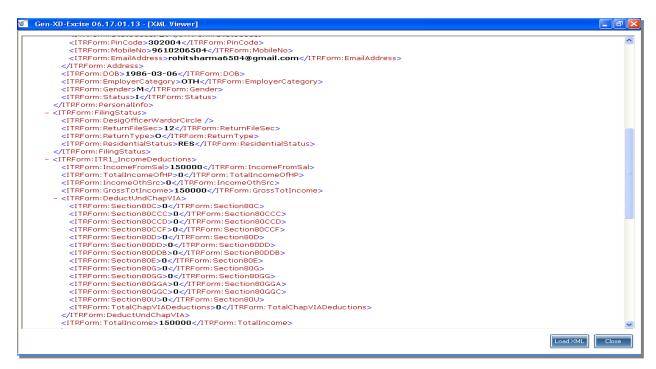
Other Utilities \rightarrow



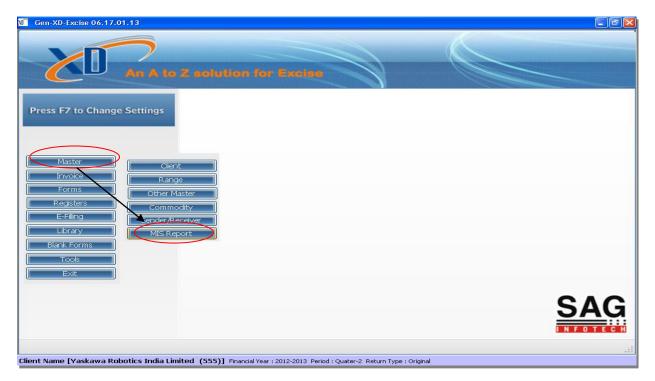
Gen-XD-Excise 06.17.01.13 - [XML Viewer]	
	~
	Load XML Close



This utility will allow you to view any XML file.



MIS Report \rightarrow Details of clients as per the Submission of Return and Acknowledgement.





Sr.No.	Code	Client Name	PAN	Reg No	Category	TaxPayer Category	Constitution of Business	Details
	01	SUBHASH TRADING CO	AGCPR2351P	AGCPR2351PXD001	1st Stage Dealer	Dealer	Proprietorship	Details
2	02	NEW WELABRA ENGINE	ADRPC0920H	ADRPC0920HXD001	1st Stage Dealer	Dealer	Proprietorship	Details
з	006	DATT MEDIPRODUCTS	AAACM9297R	AAACM9297RXM0	Manufacturer	Small Tax Payer	Registered Company	Details
4	555	Vaskawa Robotics India L	AAECM1054D	AAECM1054DED0	1st Stage Dealer	Dealer	Registered Company	Details
5	D001	Perfetti Van Melle India P	AAACP2626A	AAACP2626AED0	1st Stage Dealer	Dealer	Registered Company	Details
6	888	Neeta PVT Ltd	ABCDE1234A	ABCDE1234AXM0	1 st Stage Dealer	Dealer	Registered Company	Details
7	8889	ABC	ADRPC0920H	ADRPC0920HXD001	1st Stage Dealer	Dealer	Registered Company	Details
8	05	OM SAI TRADES	AACFO8636Q	AACFO8636QEM0	Manufacturer	Small Tax Payer	Partnership	Details
9	005	Ankit Juneja	ABCDE1234H	ABCDE1234HXM0	Manufacturer	Large Tax Payer	Proprietorship	Details
10	444	Perfetti Van Melle India P	AAACP2626A	AAACP2626AED0	1st Stage Dealer	Dealer	Registered Company	Details
11	AAFCM4722PX	MANGAL ELECTRICAL I	AAFCM4722P	AAFCM4722PXM0	Manufacturer	Small Tax Payer	Registered Company	Details
12	520	Tesing For Er1	ABCAF4946F	ABCAF4946FXM051	Manufacturer	Small Tax Payer	Registered Company	Details
13	521	Testing For ER3	ABCAA4946F	ABCAA4946FXM555	Manufacturer	Small Tax Payer	Registered Company	Details
14	BFCA238E-8A0	Arjun Bees Wax Excise		AAPFA2699NEM001	Manufacturer	Small Tax Payer	Registered Company	Details

Backup and Restore facility of clients-:

An A to Z solution for Exclet	
Press F7 to Change Settings	
Master Invoice Forms XML Viewer Registers Return Information E-Filing Backup Library Restore Blank Forms AboutUs Tools Settings	
	SAG



	Backup	
	To begin, Browse and Enter backup file name	
	Save to File:	Browse
		Ok Cancel
\langle		
\smallsetminus	Restore	\mathbf{X}
	Restore To begin, Select the Baskup file	×
		×
		X
		Erowse

Tools→Return Information→Facility to view Due dates of Return



Gen-XD-Excise 06.17.01.13 - [Return Information]

_ 7 🛛

Close

Various return required to be filled under central excise laws/rules are \div

Sr.No	Return	Purpose	Due Date for Furnishing
	ER-1	Monthly return for production and removal of goods and CENVAT credit to be filed by every assessee (in duplicate)	Within 10 days after the close of the month to which it relates
	ER-2	Monthly return to be filed by 100% EOQ in respect of excisable goods manufactured and input/capital goods received in unit (in duplicate)	Within 10 days after the close of the month to which it relates
	ER-3	Quarterly return for clearance of Goods and Cenvat credit to be filed by SSI unit claiming clearance based exemption (in duplicate)	Within 10 days after close of quarter to which it relates
	ER-4	Annual financial Information statement to be filed by assesses paying duty of Rs.1 crore or more (in duplicate)	30th day of November of the succeeding year
	ER-5	Annual return of information relating to principal inputs to be filed by assesses paying duty of Rs. 1 crore or more	30th April of each financial year
	ER-6	Monthly return of information relating to principal input to be filed by assesses paying duty of Rs. 1 crore or more	Within 10 days after the close of the month to which it relates
	ER-7	Annual Installed Capacity statement declaring the annual production capacity of the factory for every financial year	30th April of the succeeding financial year