

# SAG Infotech Private Limited

Services Begin here....







#### The purpose of Auditor Software:-

This software is basically for <u>Tax Audit purpose</u> which is required u/s 44AB of The Income Tax Act, 1961.

#### Requirement of Tax Audit u/s 44AB:-

Every person,—

- (a) carrying on business shall, if his total sales, turnover or gross receipts, as the case may be, in business exceeds [sixty lakh rupees] in any previous year, or
- (b) carrying on profession shall, if his gross receipts in profession exceed [fifteen lakh rupees] in any previous year; or
- (c) carrying on the business shall, if the profits and gains from the business are deemed to be the profits and gains of such person under [section 44AE] [or section 44BB] or section 44BBB], as the case may be, and he has claimed his income to be lower than the profits or gains so deemed to be the profits and gains of his business, as the case may be, in any [previous year; or]
- (d) carrying on the business shall, if the profits and gains from the business are deemed to be the profits and gains of such person under <u>section 44AD</u> and he has claimed such income to be lower than the profits and gains so deemed to be the profits and gains of his business and his income exceeds the maximum amount which is not chargeable to income-tax in any previous year,

Then he has to get his accounts of such previous year audited by an accountant before the specified date and the report of such audit in the prescribed form duly signed and verified by such accountant and setting forth such particulars as may be prescribed:





#### Auditor: Version: 02.12.6



Current Period: 01-04-2011 To 31-03-2012


Current Date: Thursday, June 21, 2012

12:27:11 PM

Name of Client: Demo Co.

Name of CA Firm : Demo CA Firm

#### Check for Update



**User Name: ADMINISTRATOR** 

Version: 02.12.6



269SS, 269T.

# **Key features of Auditor:**

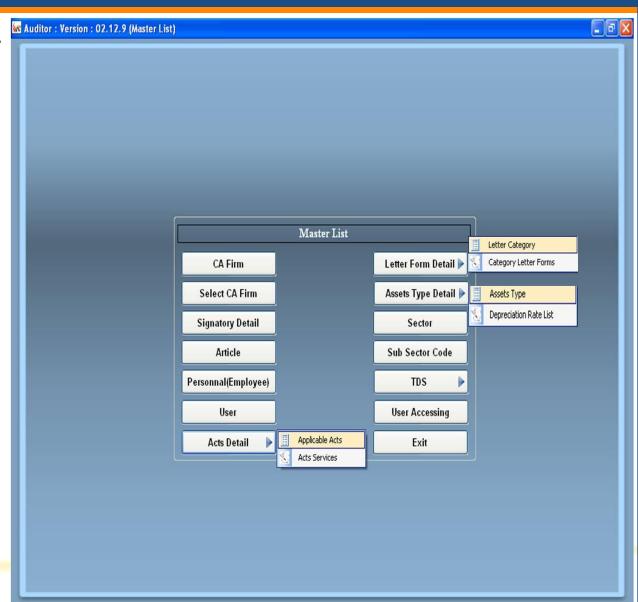
✓ Auditor is an integrated audit management software designed to meet the challenges of auditing	✓ Allocation of End to End (E2E) Audit tasks ) to staff as CA, partners, CA articles & Employees. Such as:					
against a diverse set of regulations and standards.	Planning Allocation Procedure Testing Sampling Rectification Documentation Execution, and Final Reporting					
✓ Ensuring Audit checks on monitoring and review with remarks and status.	✓ Audit working papers in prescribed formats.  (Appointment Letters, Managers Representation, External Confirmation Letters, NOC and more)					
✓ Audit sampling on the basis of materialistic aspects.	✓Increases internal efficiency and reduction in overall costs.					
✓Import data from Tally. ERP 9.	✓ Rectification, addition, deletion of voucher and doubtful entries with Auditor's remarks.					
√ Checking compliance of various Tax	✓ Automatically generates major portions of form 3CA,					
provisions e.g. 40A(2), 40A(3) 438,	3CB & 3CD.					





#### 1. Master Information:

- ✓ Maintain the Auditor firm database (user, employee & article detail)
- ✓ Audit working papers in prescribed formats.
- Appointment Letters
- External Confirmation Letters
- Management Representations
- NOC and more.....
- ✓ Maintain Audit checking Area List.
- ✓ Maintain Depreciation block, rate ,sector master TDS master.
- √ User accessing facility







## 2. Client Manager :

- ✓ Maintain the year wise clients details with password setting.
- ✓ Details of clients can be imported from previous year to current year.
- ✓ Backup and Restore facility is available for individual client
- ✓ Import client details from Genius Software is also possible.
- ✓ Client Wise Backup / Restore
- ✓ Now select the CA firm and client for whom you want to do tax audit.

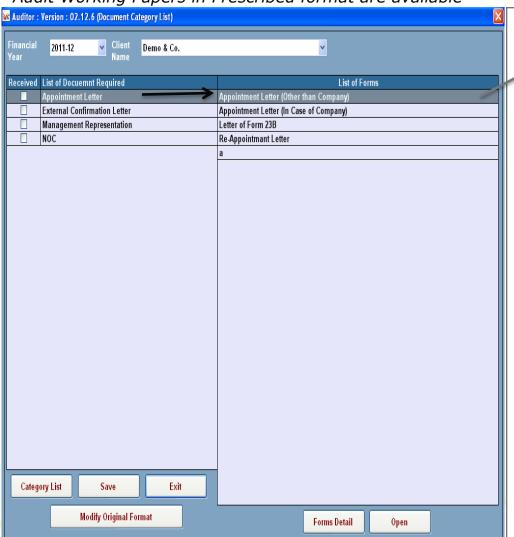






#### 3. Form Manager:

Audit Working Papers in Prescribed format are available-



# Format of Appointment Letter (Other Than Company)

Letter head of the company						
	Appointment letter					
225VIKAS N KRISHI UPAJ I	D ASSOCIATES IAGAR, MANDI, JABALPUR - 482002 ( MADHYA PRADESH ) I761-4045603, 9425860303					
	ent as Auditor for purpose of audit u/s.44AB of the Income Tax Act, 1961 for the Inded on 31 <sup>St</sup> March <b>2012</b>					
Sir,						
	to inform you that your firm has been appointed as TAX Auditors of our nership firm/AOP/BOI/trust concern for conducting the audit under section					
44AB of the Inc <b>2012</b>	ome-tax act 1961, for the accounting period from 1 <sup>st</sup> April <b>2011</b> to 31 <sup>st</sup> Marc					
	on for the conduct of this audit will be Rs/- (Rupees					

Last Audit has been conducted by M/s. Chartered Accountants, PARSAI AND ASSOCIATES





# 4. Import from Tally(ERP 9) and from XML file:

		Impo	rt Data For	2011-12 Fi	inancial	year		
• From X	ML File	• From Ta	lly					
From Tall	у							
Server Ac	ddress 4	27.0.0.1		Port No.	9000		Disconnect	
Company	Name 1	eerbits Solution		Date Fron	n 01/04/20	011 Date 7	To 31/03/2012	
		eerbits Solution	11 12					
Importing		hriram Ginning Udy (LIST OF Account)	ng Only) Mo	dify with Ne	ew data	~		
		Status					Y .	
		)%	!	50%		100	<b>,</b> %	
List of A	ccounts	Trial Balance(0	Da Da	y Book	Stock	(from XML)	Exit	
		·				<u> </u>		
		ort Xml file from						
Ex	porting List	of Ledgers	Exporting Trial Balance			Exporting Day Book		
Format Output Fil	: XX e Name: 🔣	fL(Data interchange) aster xml	Format Output File Nam	:XML (Data II	nterchange)	Format Output File Nam	:XML(Data Interchange) e: DayBook.xml_	
Type of M	lasters	: All Masters	Scale Factor for Show Opening Show transaction	Balances ?	Default Yes No	Format	: Detailed	
			Nett transa Show Closing E Show Percenta	ctions only ? I	No Yes	Show Cost Cent	ns also ? Yes Details also ? Yes re Details also ? No / Details also ? Yes	
			Method of inforr	nation :	Grouped Detailed			
			Expand all levels in Show ALL Accounts		Yes			





## 5. How To Comply The Provisions of TDS:

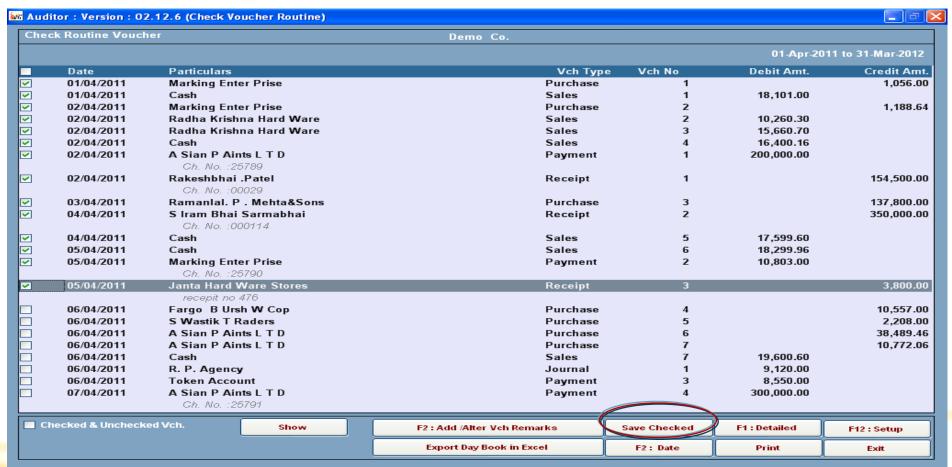
- ✓ Map the Expense Ledger, Tax Ledger and TDS Party Ledger.
- ✓ In the <u>Tax Audit-TDS Details</u>, you can View the TDS details.
- ✓ You can also show the TDS Vouchers to check the TDS transactions.





## 6. Unchecked Voucher Details :

- ✓ You can check Vouchers from the software.
- ✓ When you click on <u>save checked</u>, then only the unchecked vouchers will show. This will help to identify both checked and unchecked vouchers separately.

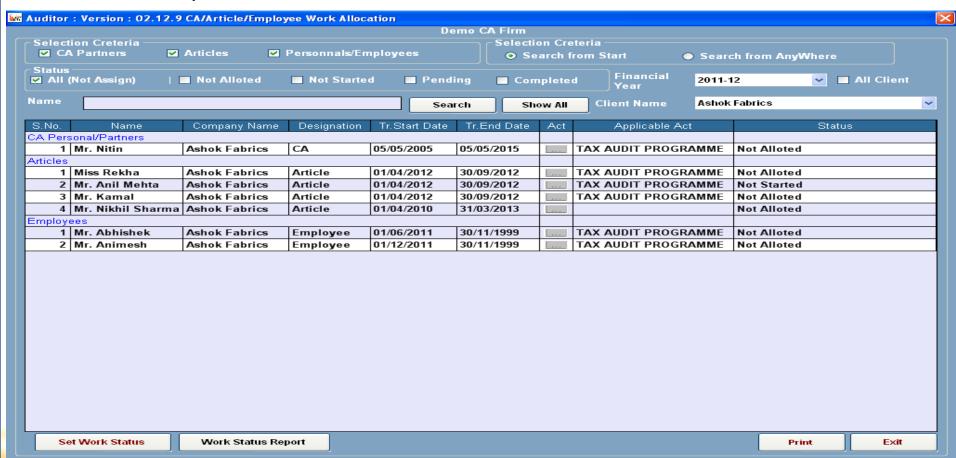






## 7. Audit Staff Management (Work Allocation):

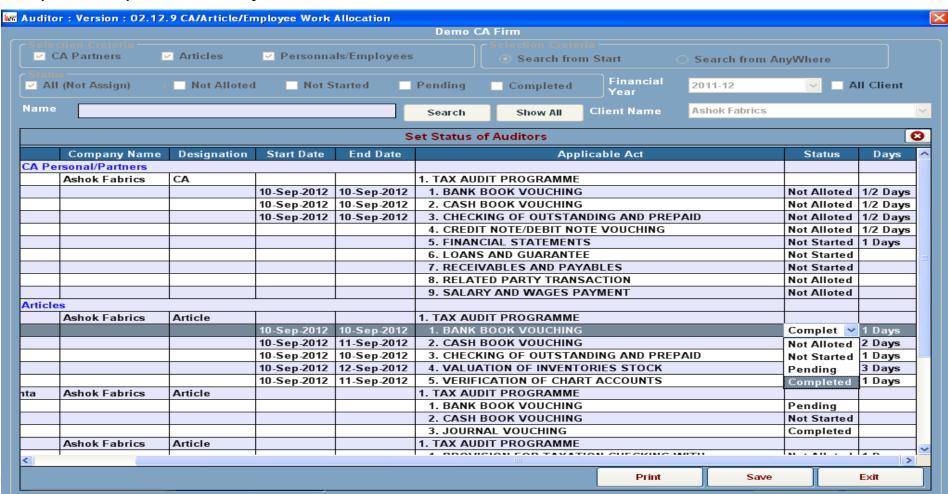
- ✓ Systematically allocation of complete audit works to the audit staff(Employees, Articles etc..).
- ✓ Set the work status of each audit assistant (e.g. pending, not started & completed etc.. )
- ✓ Work Status Report.







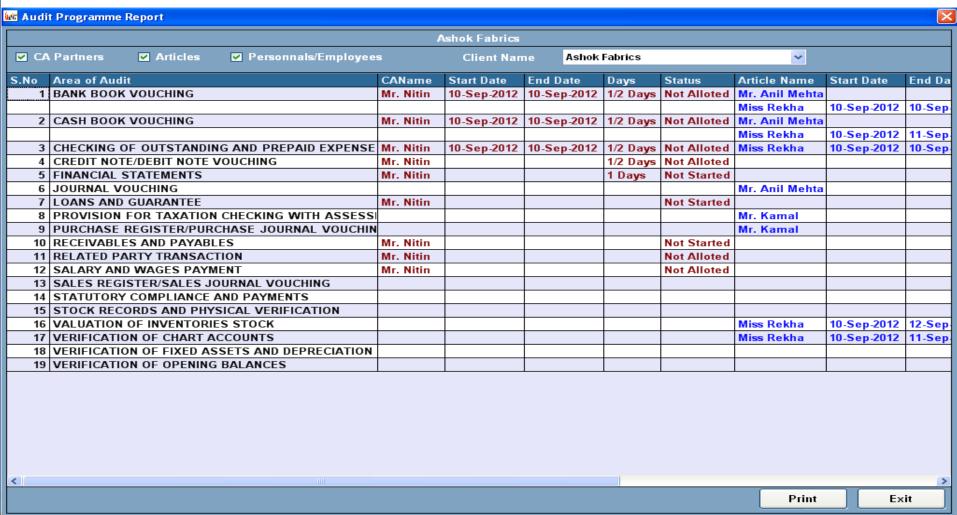
- ✓ Set the work status of each audit assistant (e.g. pending, not started & completed etc.).
- ✓ This function will help for controlling purpose e.g. to identify the pending works and to trace the responsible person for any error remained in audit.







- ✓ Work Status Report
- ✓ In this report, audit service wise details are available. e.g. bank statement is checked by Mr. A and Mr. B.





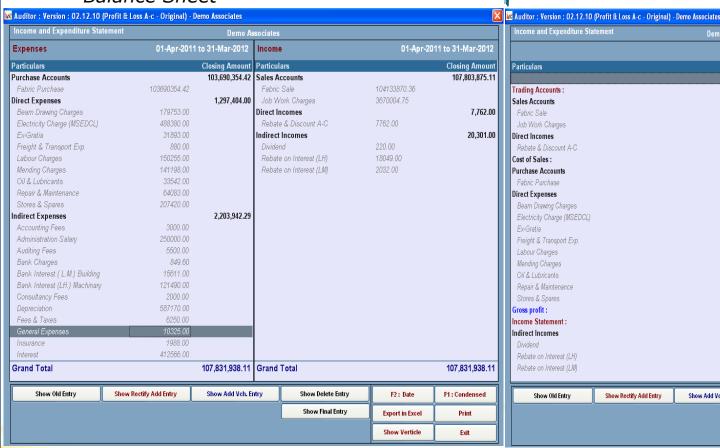


# 8. Auto Generation of Various Accounts in Horizontal & Vertical format:-

- ✓ Profit and Loss Account
- ✓ Trading Account
- ✓ Balance Sheet

Reports are available in Word

& Excel format









# 9. Various Books and Registers are available.

✓ Day Book

Cash / Bank Book

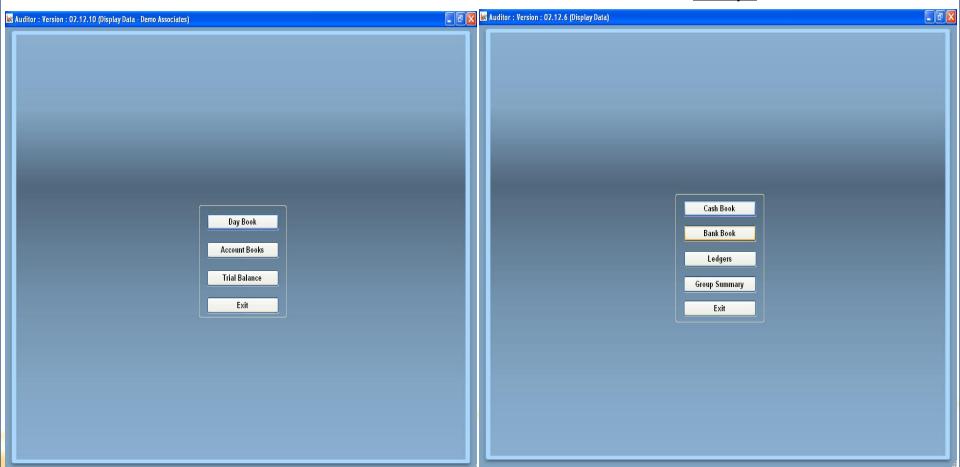
✓ Account Books

Ledgers

✓ Trial Balance

Group Summary

We can check all voucher entry and provide some remark against Voucher entry.





✓ We can check all voucher entry and provide some remark against Voucher entry.

If remark given by Firm Partner then entry will show in Maroon color, by Article then entry will show in Blue color and by Employee then entry will show in Green color.

Green color.



Click this button for given some remark against Voucher entry.

Soft solutions for those who can't afford to make errors.





## 10. Tax Audit :

Checking sections which are needed in Tax Audit for fill Form 3CD.

- $\checkmark$  Section 40A(2)(b) for relation person payment report.
- ✓ Section 40 A(3) for exceed cash payment report.
- ✓ Section 269SS/ 269T for Loan Received/ Loan Paid report etc...

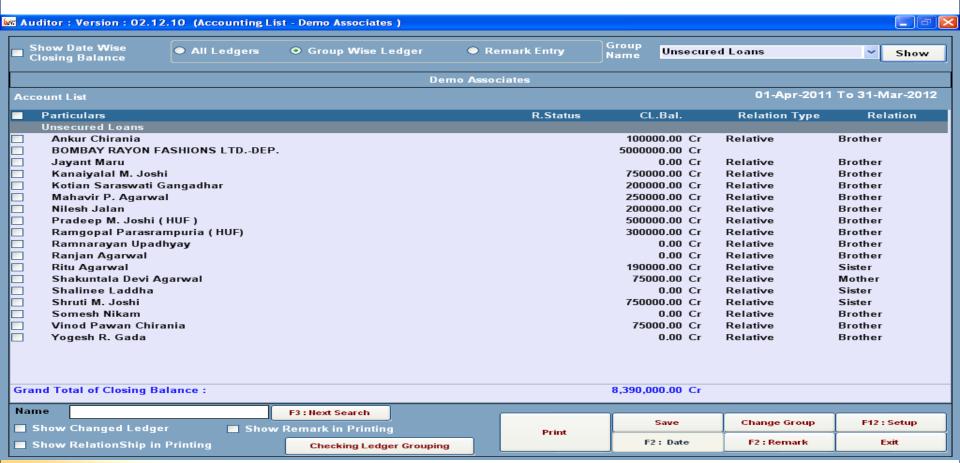






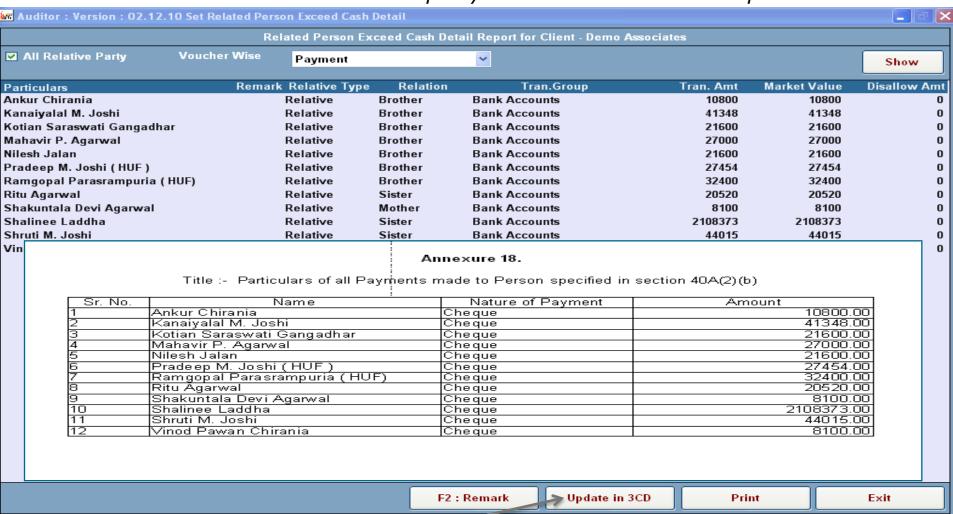
#### A simple procedure to auto generate the annexure of related party transaction in 3CD-

- ✓ Set the relation type and relation of parties.
- ✓ Check the related party transaction, and click on update in 3CD
- ✓ Now the annexure will be show in 3CD report.





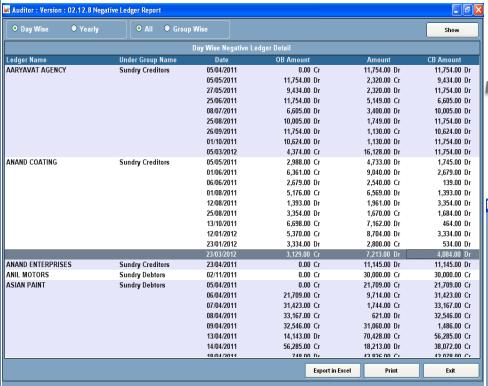
#### Transactions with related party and Annexure in 3CD report



Click this button for create annexure in Form 3CD.





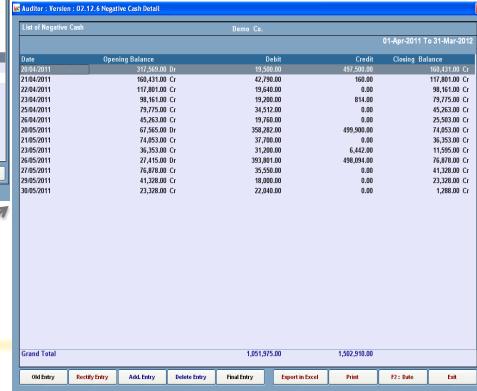


# • Show Cash detail when the closing balance of cash account is negative (e.g. Cash is of Debit nature but closing balance is Credit, these type of cash detail are shown in negative Cash Report.

✓ Negative Cash Report ---

#### ✓ Negative Ledger Report ---

• Show ledger detail when the closing balance is negative (e.g. If ledgers is of Debit nature but closing balance is Credit, these type of ledgers are shown in negative ledger Report.

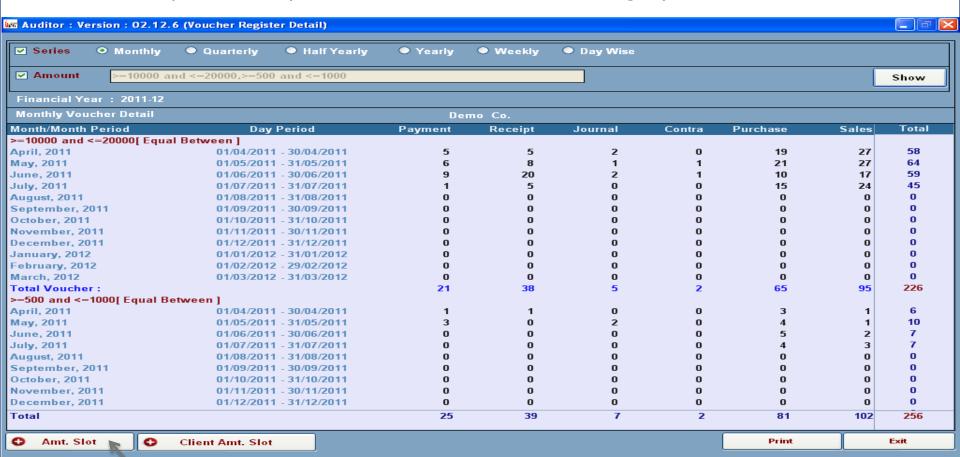






#### 11. AUDIT SAMPLING

- ✓ Create and select any Amount Slot.
- ✓ You Can view the vouchers of that range.
- ✓ It will help to identify the vouchers of different category.



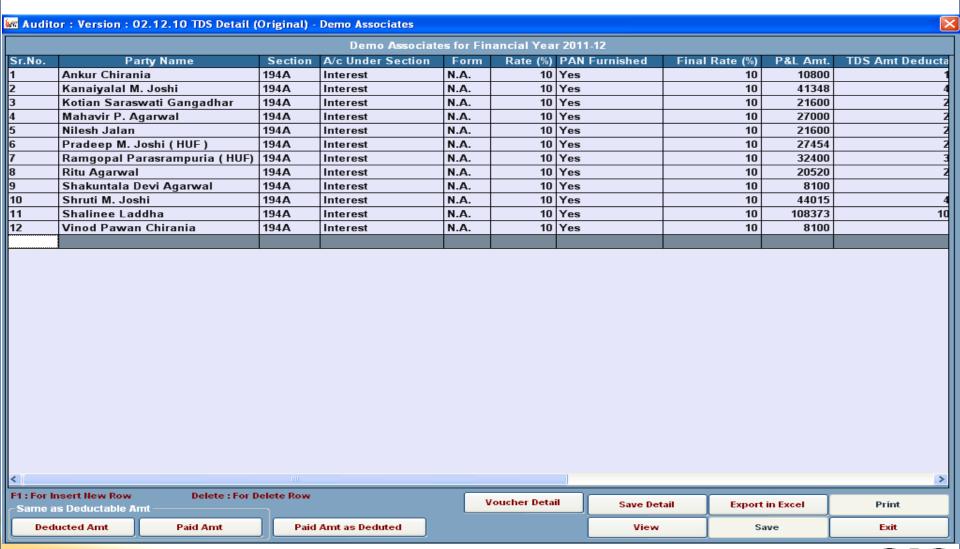
Click this button for Create Amount Slot as per requirement.

Soft solutions for those who can't afford to make errors.





#### ✓ In the Tax Audit- TDS Report, you can check the TDS transactions.







# √ You can also show the TDS Vouchers to check the TDS transactions.

		Demo As	ssociates for Financial	Year 2011-12			
	Date	Particulars		Vch Type	Vch No	Debit Amt.	Credit Amt.
	15/03/2012	Interest		Journal	23	12,000.00	
		Ankur Chirania	10,800.00 CR				
		Tds (2011-2012 ) Being Interest Charged	1,200.00 CR				
]	15/03/2012	Interest		Journal	24	45,942.00	
		Kanaiyalal M. Joshi	41,348.00 CR				
		Tds (2011-2012 )	4,594.00 CR				
		Being Interest Charged					
15/03/2012	Interest		Journal	25	24,000.00		
		Kotian Saraswati Gangadhar	21,600.00 CR				
		Tds (2011-2012 ) Being Interest Charged	2,400.00 CR				
15/03/2012	15/03/2012	Interest		Journal	26	30,000.00	
		Mahavir P. Agarwal	27,000.00 CR				
		Tds (2011-2012 ) Being Interest Charged	3,000.00 CR				
15/03/2012	15/03/2012	Interest		Journal	27	24,000.00	
		Nilesh Jalan	21,600.00 CR				
		Tds (2011-2012 )	2,400.00 CR				
	45 (00) (00) 40	Being Interest Charged			28	20 504 00	
15/03/2012	15/03/2012	Interest	27 454 00 60	Journal	28	30,504.00	
		Pradeep M. Joshi (HUF)	27,454.00 CR				
		Tds (2011-2012 )	3,050.00 CR				
	15/03/2012	Being Interest Charged		laurnal	29	26 000 00	
	13/03/2012	Interest Ramgopal Parasrampuria ( HUF)	32,400.00 CR	Journal	29	36,000.00	
		Tds (2011-2012 )	32,400.00 CR 3,600.00 CR				
		Being Interest Charged	3,000.00 CR				
1	15/03/2012	Interest		Journal	30	22,800.00	
		Ritu Agarwal	20,520.00 CB			,	
	: For Insert New Row Delete : For Delete Row		Voucher	Detail	Save Detail	Export in Excel	Print
	educted Amt	Paid Amt Paid Amt as Deduted			View	Save	Exit

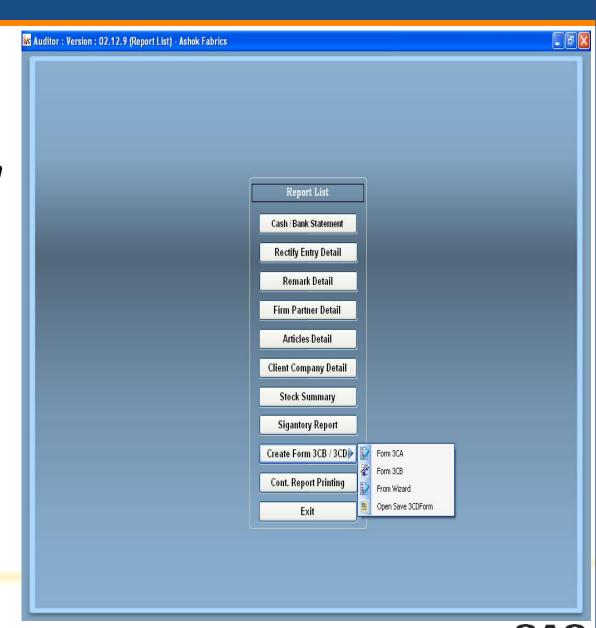




## 12. Report List :

# √You can view the following Reports-

- In the cash Bank statement ,transactions with creditors and Debtors in Cash and Bank
- In the Rectify Details, both the old entry and rectify entry will be appear.
- If any remark is given by partner, employee or article then in the remark details all will be shown separately.
- Other reports like Partners, Articles, Clients and Signatory details can also be generated.
- Form 3CA, 3CB and 3CD will be generated.

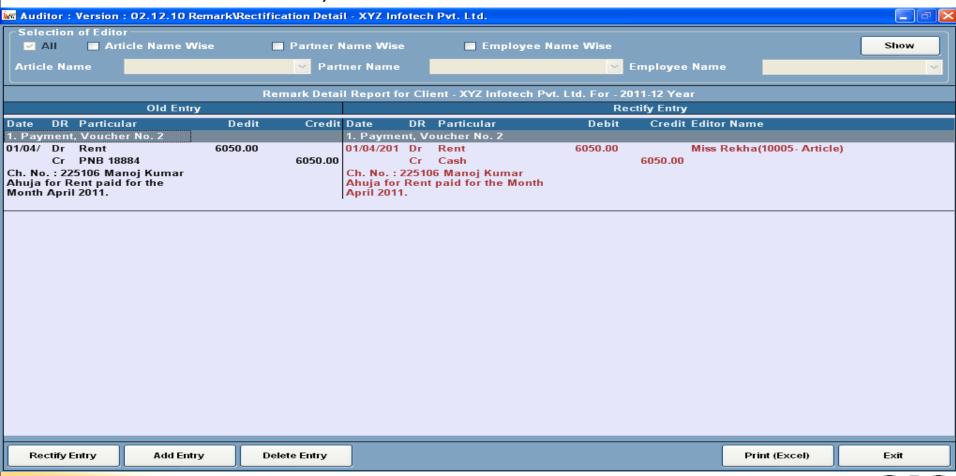






#### ✓ Rectify Entry / Delete Entry / New Entry Report ---

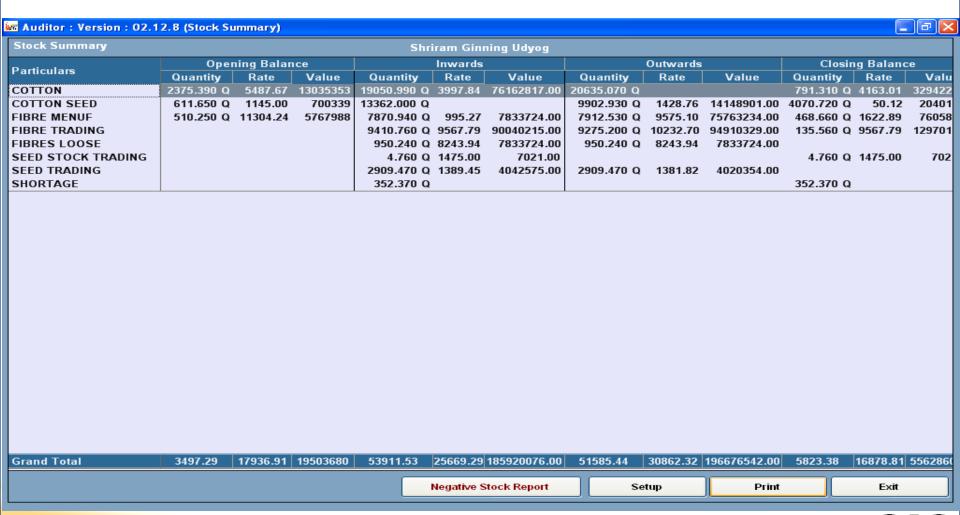
- Show rectify entry against old entry
- Show Add Entry
- Show Delete Entry





#### √ Stock Summary report: ---

• Show Stock summary with Opening, Inwards, Outwards, Closing Stock detail(Quantity, Rate, Value)

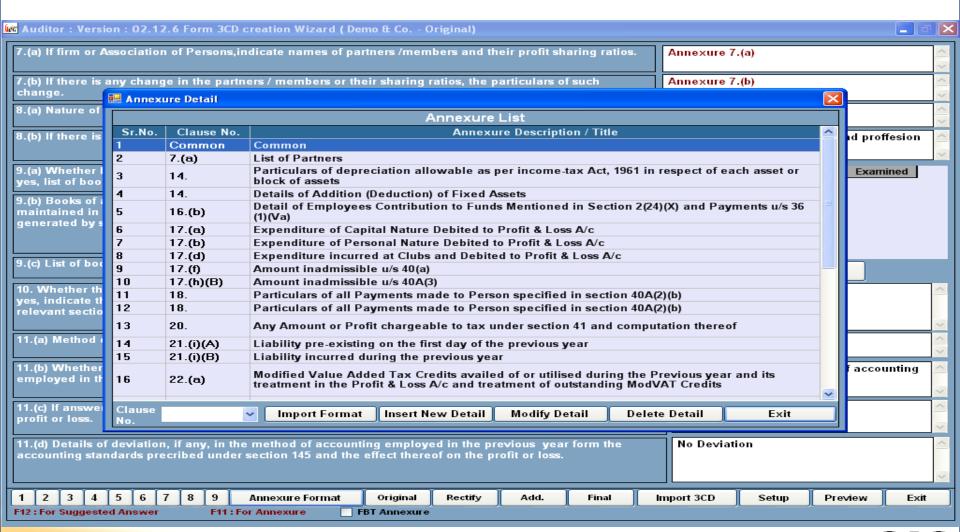







#### ✓ Form 3CD Wizard : ---

• Update Annexure detail, set suggested answer, Import 3CD from other 3CD form.





#### Form 3CB:



(i) in the case of the balance sheet, of the state of the affairs of the assessee as at 31st March, 2012 and

(ii) in the case of the profit and loss account/income and expenditure account of the profit/los surplus/deficit


4. The statement of particulars required to be furnished under section 44AB is annexed herewith in Form No.

5. In my/our opinion and to the best of my/our information and according to explanations given to me/us, the

of the assessee for the year ended on that date.

3CD.

#### Form 3CD:





## 13. *Utility*:

# ✓ Other Utility functions are also available –

- ✓ Import the client details from Genius software
- ✓ Document Manager option is available to manage the documents.
- √ Calculator
- ✓ To maintain the directory of client, articles and others is possible.
- ✓ E-mail and Reminder setup
- ✓ Backup and Restore facility
- ✓ Dash Board

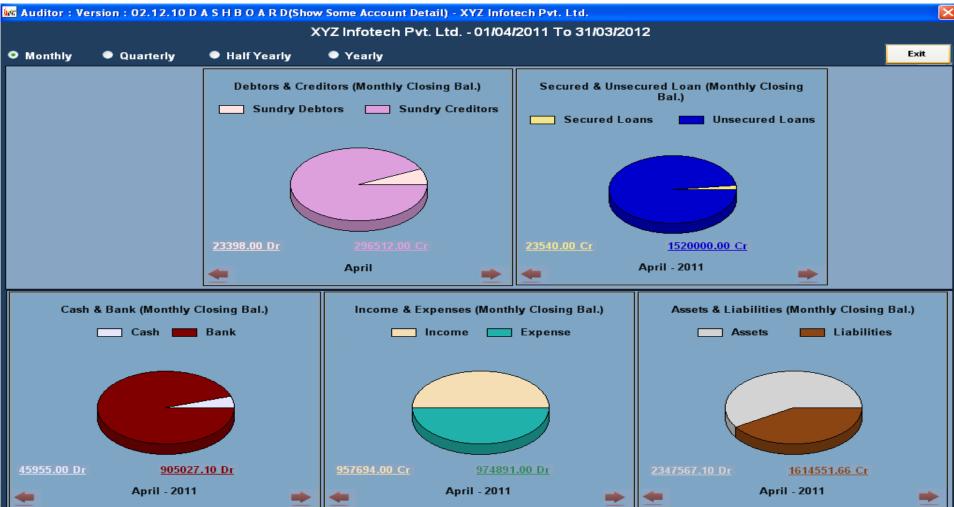






#### Dashboard: ---

• Transaction Chart view of Groups such as Cash/Bank, Income/Expense, Assets/Liabilities etc.





#### **Difference between Genius and Auditor:-**

This is the general question arises that what is the main difference between Genius and Auditor? To Prepare the 3CA, 3CB and 3CD is also possible in Genius, then why we go for Auditor?

- ✓ In Genius you have to prepare the 3CA, 3CB and 3CD manually but the purpose of Auditor software is not only to prepare these reports, but it also complies the various provisions of Income Tax Act, 1961 which are necessary for the tax audit purpose. E.g. 40A(2)(b), 40A(3), 269SS and 269T etc and when you click on update in 3CD, then the annexure will be generated automatically in 3CD.
- ✓ In Auditor software to check the vouchers is possible. You can set the materiality level and check the vouchers according to that.
  - e.g. suppose you want to check all type of vouchers having the amount more than equal to 15000, then it is possible here in single click.
- ✓ In this software, work allocation is possible. You can allocate the work among partners, articles and employees. After the work allocation to set the work status is also possible. In this you can maintain that this service is provided by this person and if any error remain in audit then in such a case to identify the responsible person will be possible. This function is very important for controlling purpose.





# SAG Infotech Private Limited

Services Begin here....



for your Valuable time.

We assure you the best Services.

# Contact Us



**Corporate Office** 

Plot No 495, Above Bank of Baroda, Raja Park Gali No 5,

Near AC Market, Raja Park, Jaipur - 302004 (Raj.)

State : Rajasthan Country : India

Phone: 0141-4072000 (60 Line)
Email: info@saginfotech.com
Website: http://saginfotech.com

